まんがでわかる



食品加工の安全衛生

Learn through Manga Health and Safety for Food Processing



This audiovisual material has been created for the purpose of learning the basics of health and safety for workers who work with food processing machines like slicers and mixers.



Let's find out about this field's industrial injury occurrences.

Okay!

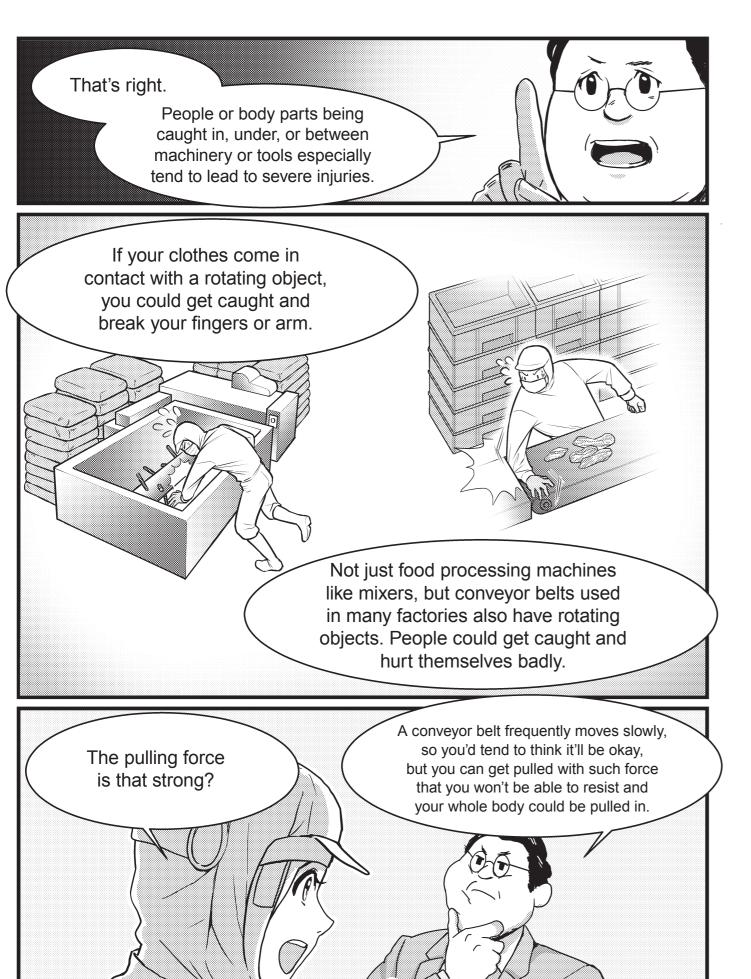
Let's look at the main causes of industrial injuries.

Number of industrial injury occurrences per causes (food processing machines)

1	Cuts/Abrasions	758 people
2	People or body parts being caught in, under, or between machinery or tools	721 people
3	Contact with hot or cold objects	70 people
4	Collisions	27 people
5	Being struck by moving/falling objects	23 people

Reference: "Industrial Injuries Occurrences per Causes and Accidents" (2019)
by the Ministry of Health, Labor, and Welfare
The number of people counted are those whose injuries
resulted in 4 or more days of absence from work or death.

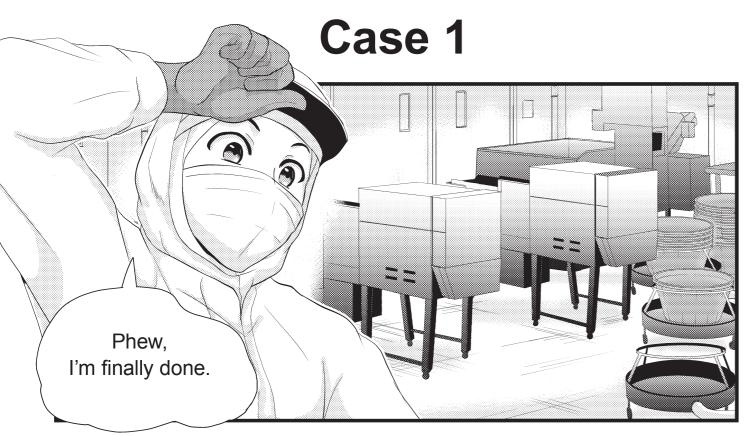
Cuts/Abrasions are the most common injuries...



























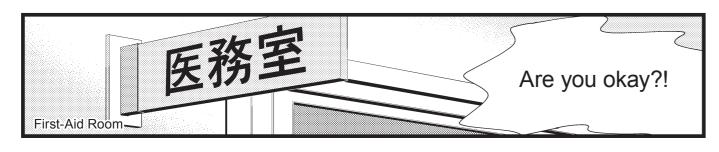


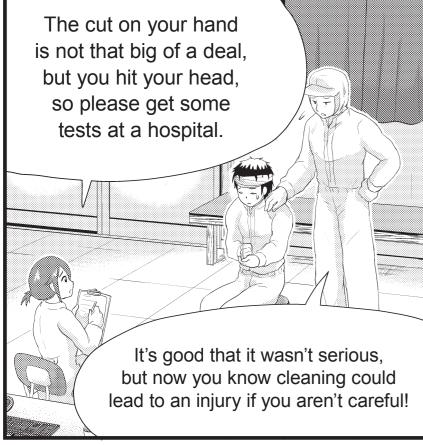




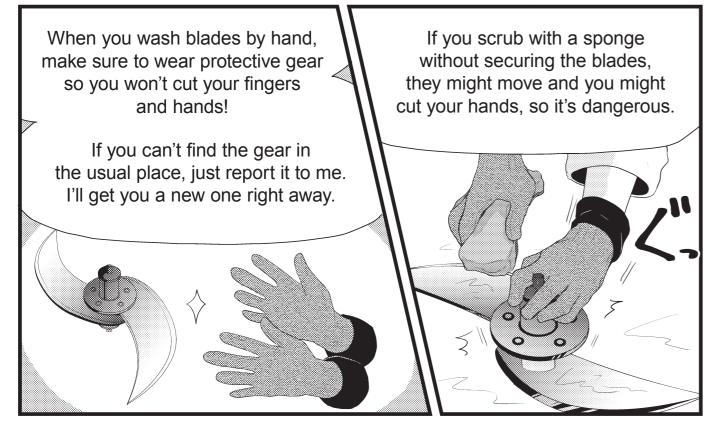


















































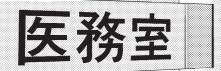











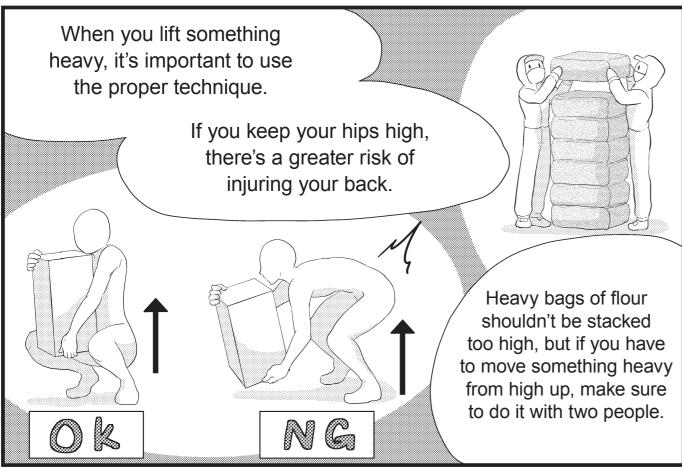



First-Aid Room

What in the world have you done to yourselves?















































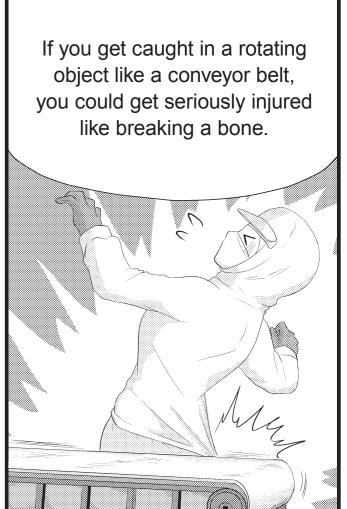






















These characters' clumsiness reminded me of someone.





Precautions to remember when working in food processing

1 Watch out for blades.



When washing blades by hands, watch out for which way the blade is facing. Also washing with bare hands is very dangerous. Make sure to wear protective gear such as gloves.

2 | Watch out for rotating objects.



Rollers, mixers, and conveyor belts move slowly, but if you get caught, they can exert strong pulling force. Be careful as this could potentially lead to a serious accident.

3 Follow the rules.




Understand the rules at your workplace as well as regularly check them. If something unusual happens, first report it to your supervisor.

4 Observe the 4S principles.



Make sure to observe the 4S principles (*) on a regular basis, and work hard to avoid causing accidents.

*Refer to "Learn through Manga: Health, Safety, and Injury Prevention for Workers (common teaching materials)" for more details.





Things to watch out for!

Tips for health and safety!




Watch out for burns and frostbite!




2 | Before you start work, make sure to check if the safety device correctly operates!



If you feel any danger, do not hesitate to press the stop button!



Correctly wear your work clothes!




Learn through pictures

Know the dangers that can be found within the workplace!


Hazard Awareness Training

(Kiken Yochi Training/KYT)





These are the hazards!





When you remove a foreign object, make sure that the machine has completely stopped.



Do not look away while you're working.



3

Watch out for burns from steam.



Think carefully and see if you can spot any other possible hazards.

Learn through Manga

Health and Safety for Food Processing

Published in March 2021

Published by the Ministry of Health, Labor, and Welfare Planning by Mizuho Information & Research Institute, Inc.

Cooperation by the Safety Education Teaching Materials Creators for Food Processing

Produced by Sideranch Inc.



Contact information regarding this material
Safety Division,
Industrial Health and Safety Department,
Labor Standards Bureau,
Ministry of Health, Labor, and Welfare